


Reading Intervention Home Learning Week 4

If you work with Mrs Rowley and Mrs Gerrard please complete each day.



Reading Intervention – Mrs Rowley and Mrs Gerrard Week 4 Monday 2nd August




Olympig! By Victoria Jamieson

Prediction



What do you think will happen in this story? Write your prediction <u>and</u> justify your answer using clues from the title, cover and blurb.



<u>Blurb</u>

Olympig! is a story about a pig named Boomer who has been training hard and will be the first pig to participate in the Animal Olympics. Boomer definitely isn't the fastest or strongest at the games, but he sure does try the hardest! When he loses his first race, he shrugs it off and cheerfully moves on. Boomer keeps losing, and frustration begins to get to him. How will he handle himself?

Press the T button to type your answer or write it on paper and take a photo.




What do you think will happen in this story? Write your prediction <u>and</u> justify your answer using clues from the title, cover and blurb.

Reading Intervention – Mrs Rowley and Mrs Gerrard Week 4 Tuesday 3rd August

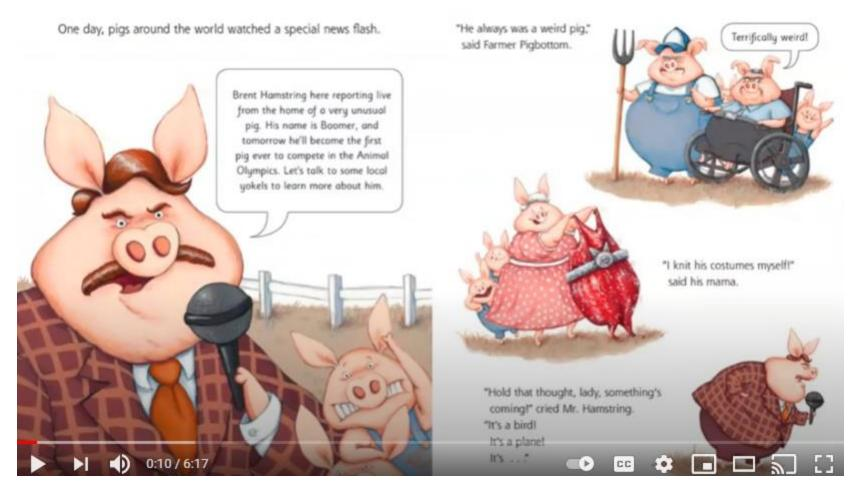
Olympig! By Victoria Jamieson

Listen to the story and answer the questions





Listen to the text by clicking on the link. Then answer the questions on the next slide. Press the T button to type your answers or write your answers on paper and take a photo.



https://www.youtube.com/watch?v=IzZRuv6wbCg


Questions – Olympig!

- 1. Which event will Boomer be competing in?
- 2. What makes an Olympic Champion?
- 3. List the events Boomer participated in
- 4. Did the judges like his dive?
- 5. Why was Mama so proud of Boomer?
- 6. What was the important lesson Boomer learnt from competing in the Animal Olympics?

Reading Intervention – Mrs Rowley and Mrs Gerrard Week 4 Wednesday 4th August

Olympig! By Victoria Jamieson

Listen to the story and summarise your favourite part



SUMMARISING

What was your favourite part of the story? Why was it your favourite part?

After reading Olympig!, on the next slide write your favourite part of the story and state why. Press the T button to type your response.



https://www.youtube.com/watch?v=IzZRuv6wbCg

SUMMARISING


What was your favourite part of the story? Why was it your favourite part?



Reading Intervention – Mrs Rowley and Mrs Gerrard Week 4 Thursday 5th August

Olympig! By Victoria Jamieson

Listen to the story and make connections





Listen to the story and write your response on the next slide. You can use the T button to type response or write it on paper and take a photo.



https://www.youtube.com/watch?v=IzZRuv6wbCg




The story has a great message about trying hard even when things are tough and you aren't winning. Write about a time when you had a growth mindset and never gave up.

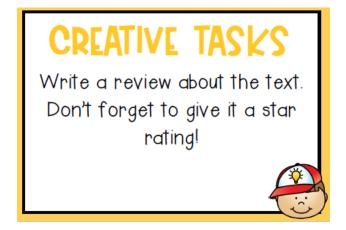
	 	

Reading Intervention – Mrs Rowley and Mrs Gerrard Week 4 Friday 6th August

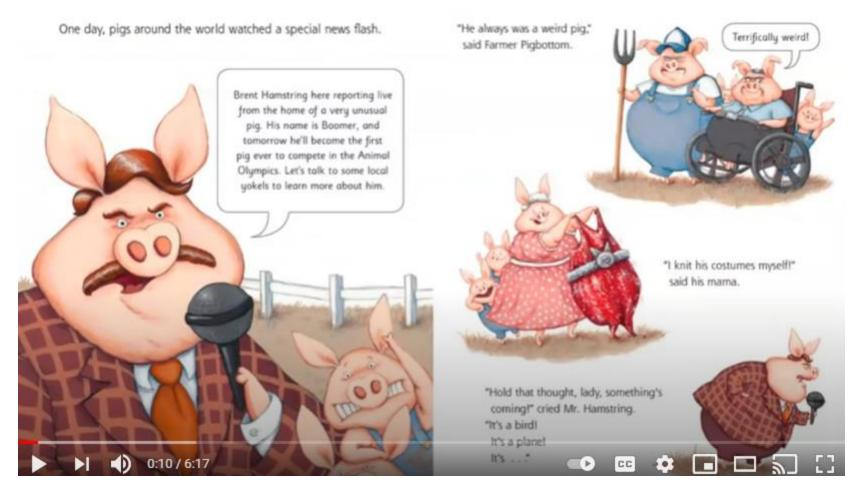
Olympig! By Victoria Jamieson

Listen to the story and write a review

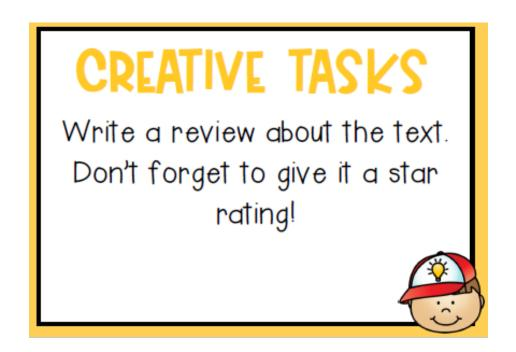




Listen to the story and then write a review.



https://www.youtube.com/watch?v=IzZRuv6wbCg



A book review is a guide for potential readers. In a concise manner, a review summarizes the author's main points, often providing examples from the text. A review also provides an opinion and recommendations about the story, often giving it a star rating.


On the next slide there is a proforma you can use to help you write a review on Olympig! You can use the T button and type the text or you can write it on paper and take a photo.

A Book Review by	Your star rating for this book:
Title:	Author:
Who are they? Characters Did you like them? How did they make you feel?	Plot What happens? Is it fun to read?
Tour opinion	was your favourite part & why? y bits? Did you learn anything? Recommend? why not?
	O Copyright 2009, SparkBill 2009.
	SparkleBox o

Reading Intervention Home Learning Week 5



If you work with Mrs Rowley and Mrs Gerrard please complete each day.



Reading Intervention – Mrs Rowley and Mrs Gerrard Week 5 Monday 9th August


She's Got This By Laurie Hernandez



Prediction



What do you think the main character will be like? What evidence have you used to make this prediction?



Blurb

From gold-medal-winning Olympic gymnast and bestselling author Laurie Hernandez comes a picture book about chasing your dreams and never giving up.

Laurie Hernandez tells the story of Zoe, a little girl who dreams of flying—and becoming a gymnast. When Zoe sees a gymnast on TV, she realises that gymnastics is just like flying. But when she first goes to class and falls off the balance beam, she discovers that following her dreams is harder and scarier than she thought.

Press the T button to type your answer or write it on paper and take a photo.



What do you think the main character will be like? What evidence have you used to make this prediction?

Reading Intervention – Mrs Rowley and Mrs Gerrard Week 5 Tuesday 10th August


She's Got This By Laurie Hernandez

Listen to the story and answer the questions





Listen to the text by clicking on the link. Then answer the questions on the next slide. Press the T button to type your answers or write your answers on paper and take a photo.



https://www.youtube.com/watch?v=ej05nO_ByW8

Questions – She's Got This

1.What did Zoe do everyday before she went to school?

2.Who took Zoe to buy a leotard?

3. What was Zoe's favourite thing to do?

4. Why did Zoe's heart hurt?


5. What were the family celebrating when they went out to have ice cream?

6. Why did Zoe's coach nod at her?

Reading Intervention – Mrs Rowley and Mrs Gerrard Week 5 Wednesday 11th August

She's Got This By Laurie Hernandez


Listen to the story and summarise what the story is about



SUMMARISING

If you had to tell someone about this text in a few sentences. What would you say?

After reading She's Got This, on the next slide summarise what this story is about. Press the T button to type your response.



https://www.youtube.com/watch?v=ej05nO_ByW8


SUMMARISING

If you had to tell someone about this text in a few sentences. What would you say?

Reading Intervention – Mrs Rowley and Mrs Gerrard Week 5 Thursday 12th August

She's Got This By Laurie Hernandez

Listen to the story and make connections



MAKING CONNECTIONS

How does the problem in the story connect to something that is happening currently in the world?



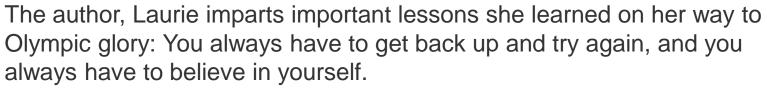
Listen to the author speak about why she wrote the story and what she learnt. Then write your response on the next slide. You can use the T button to type response or write it on paper and take a photo.



https://www.youtube.com/watch?v=k6AbnzRU-tU

MAKING CONNECTIONS

How does the problem in the story connect to something that is happening currently in the world?



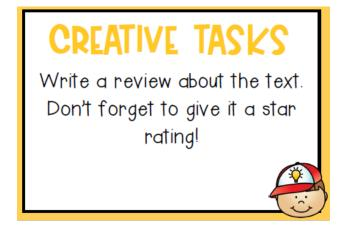
How does the problem in the story connect to something happening currently in the World? Watch the Olympics and pick an athlete to write about. Tell us how they have performed and shown similar characteristics to the character, Zoe from the story.

Reading Intervention – Mrs Rowley and Mrs Gerrard Week 5 Friday 13th August


She's Got This By Laurie Hernandez

Listen to the story and write a review






Listen to the story and then write a review.



https://www.youtube.com/watch?v=ej05nO_ByW8



A book review is a guide for potential readers. In a concise manner, a review summarizes the author's main points, often providing examples from the text. A review also provides an opinion and recommendations about the story, often giving it a star rating.

On the next slide there is a proforma you can use to help you write a review on She's got this. You can use the T button and type the text or you can write it on paper and take a photo.

A Book Review by	Your star rating for this book:
Title:	Author:
Who are they? Characters Did you like them? How did they make you feel?	Plot What happens? Is it fun to read?
Tour opinion	was your favourite part & why? y bits? Did you learn anything? Recommend? why not?
	O Copyright 2009, SparkBill 2009.
	SparkleBox o